

## Review on the Synthesis of $\alpha$ -Aminophosphonate Derivatives

R .A. SHASTRI

Post Graduate Department of Chemistry, S.B.E.S. College of Science,  
Aurangabad- 431001 (Maharashtra), India  
*shastriranjana@yahoo.com*

Received 31 March 2019 / Accepted 3 May 2019

**Abstract:**  $\alpha$ -Aminophosphonates are bioesters of amino acids and have several pharmacological activities. The high therapeutic properties of these compounds have encouraged researchers to synthesize new  $\alpha$ -aminophosphonate derivatives by Kabachnik field reaction and by Pudovik reaction by using different catalyst, under microwave irradiation, sonication *etc.* This article aims to review the work reported by researchers under different conditions and their biological activities.

**Keywords:**  $\alpha$ -Aminophosphonates, Sonication, Kabachnik, Field reaction, Pudovik reaction, Catalyst

### Introduction

The growing interest in aminophosphonates is due to their pharmacological activities<sup>1</sup>.  $\alpha$ -Aminophosphonate are bio-esters of amino acids in which carboxylic group is replaced by phosphoric group, acting as antagonist of amino acids. They inhibit enzymes involved in amino acid metabolism and thus affect the physiological activity of cell.

Alkyl substituted  $\alpha$ -aminophosphonate derivatives have antifungal<sup>2</sup>, antibacterial<sup>3</sup>, antiviral<sup>4</sup> and antitumour<sup>5</sup> activity. They also act as enzyme inhibitors<sup>6</sup>, anticancer<sup>7</sup>, antitubercular<sup>8</sup>, herbicidal<sup>9</sup> pharmaceutical agents<sup>10</sup> and many other applications have attracted the interest of chemist in the synthesis.

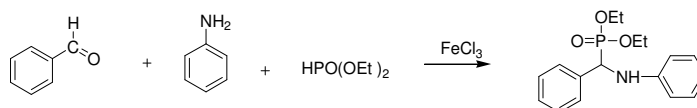
Literature survey reveals different synthetic protocols for the synthesis of these compounds. The most common synthetic route is via

A) Three component reactions in which an aldehyde, an amine and di and trialkyl phosphite are condensed in one setup by Kabachnik-field<sup>11</sup> reaction using Lewis and Brønsted acid catalyst such as  $\text{LiClO}_4$ <sup>12</sup>,  $\text{InCl}_3$ <sup>13</sup>,  $\text{AlCl}_3$ <sup>14</sup>, lanthanide triflates / magnesium sulphate<sup>15</sup>,  $\text{SbCl}_3/\text{Al}_2\text{O}_3$ <sup>16</sup>,  $\text{TaCl}_5\text{-SiO}_2$ <sup>17</sup>,  $\text{CF}_3\text{COOH}$ <sup>18</sup>, Scandium<sup>19</sup>,  $\text{BF}_3\text{-Et}_2\text{O}$ <sup>20</sup>,  $\text{M(OTf)}_n$ <sup>21</sup> and  $\text{M(ClO}_4)_n$ <sup>22</sup>.

B) The second pathway is the Pudovik reaction<sup>23</sup> where dialkyl phosphite or trialkyl phosphite are added to the compounds containing imino bond in the presence of either base or Lewis catalyst. Such a glamorous history and novelty in medicinal properties prompted us to review the convenient methods for the synthesis of  $\alpha$ -aminophosphonate derivatives 2000 onwards.

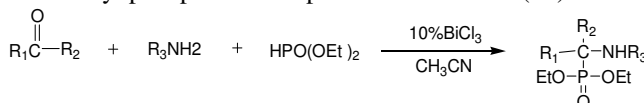
## Review

Zahara Rezai and coworkers<sup>24</sup> reported one pot three component synthesis of aldehydes, amines and diethyl phosphite using  $\text{FeCl}_3$  as catalyst (Scheme 1). Methodology was compared with the synthesis carried by using  $\text{CuCl}_2$ , results showed that  $\text{FeCl}_3$  is more efficient than  $\text{CuCl}_2$ . Synthesized compounds were screened for antifungal activity, it was found Indole containing bis  $\alpha$ -aminophosphonates showed activity against *M. Canis*.



**Scheme 1**

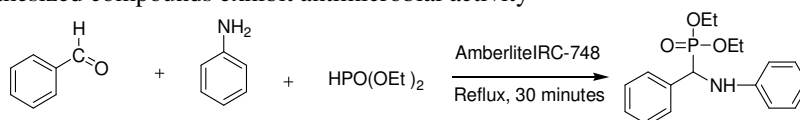
Zhuang ping Zhan and Jun-pingli<sup>25</sup> has reported an efficient protocol from aldehyde, aromatic amine and dialkyl phosphite in the presence of bismuth(III) chloride (Scheme 2).



**Scheme 2**

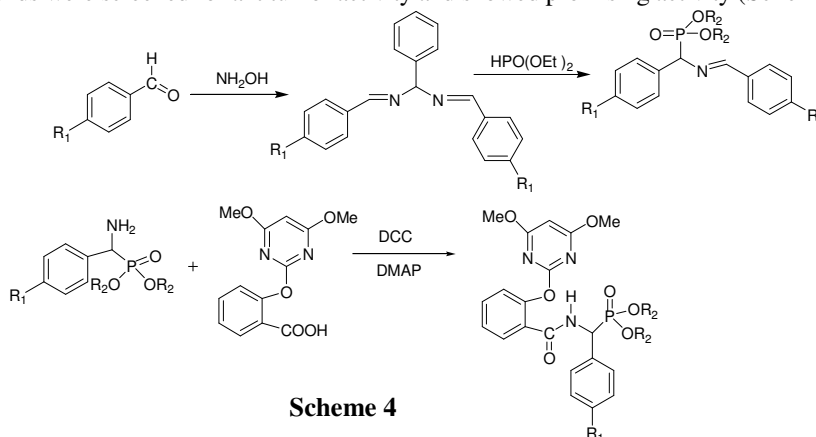
A one pot synthesis of new  $\alpha$ -aminophosphonates has been reported by Nellisar Shashikumar<sup>26</sup> from substituted anilines, substituted aromatic aldehydes, and dialkyl phosphite in dry toluene in the presence of recyclable catalyst Amberlite IR-748 in good yield (Scheme 3).

All Synthesized compounds exhibit antimicrobial activity



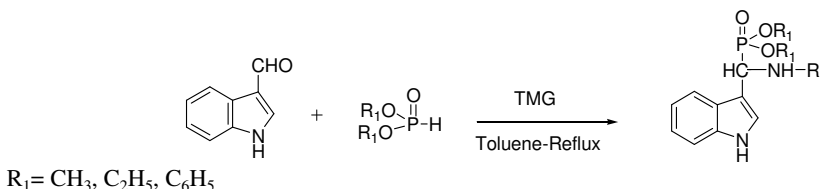
**Scheme 3**

Chanfei Jin, Yong Ji, Hongwn He and Liwu Fu<sup>27</sup> synthesized a new series of dialkyl [2-(4, 6-dimethoxy pyrimidin - 2-yl oxy) benzamido (aryl) methyl phosphonate derivatives. Synthesized compounds were screened for antitumor activity and showed promising activity (Scheme 4).

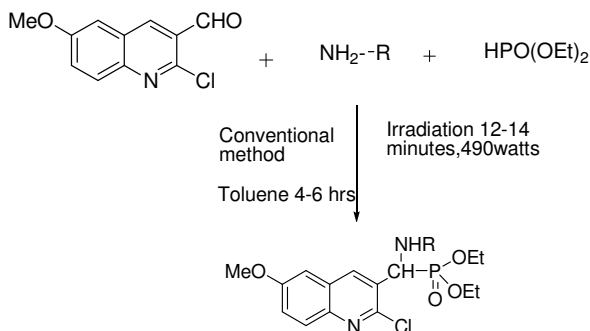


**Scheme 4**

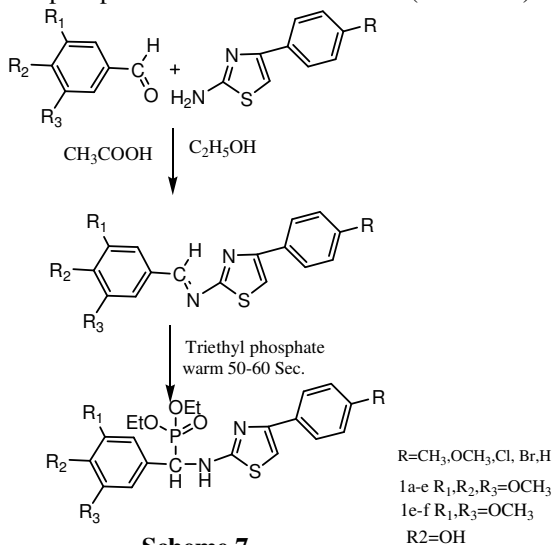
Reddy and coworkers<sup>28</sup> have reported the one pot synthesis of new  $\alpha$ -aminophosphonate derivatives from Indole aldehydes, amines and dialkyl and diary phosphite using tetramethyl guanidine as catalysts (Scheme 5).

**Scheme 5**

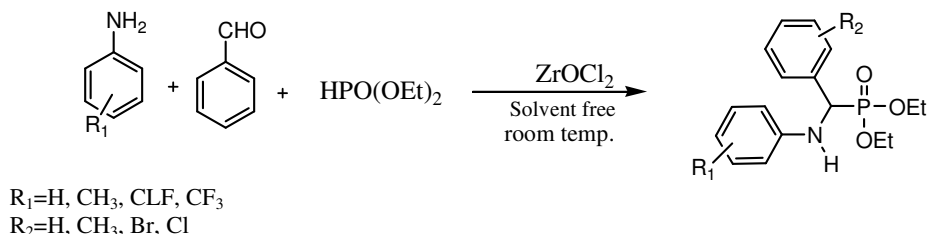
Naga Raju and coworkers<sup>29</sup> investigated new series of diethyl (2-chloro-6 methoxy quinolin-3 yl) substituted phenylamino methyl phosphonate derivatives by using microwave irradiation at 490 watts for 12-14 minutes. This technique is advantageous over conventional methods due to shorter reaction times, easy workup and minimization of thermal decomposition products. All synthesized compounds exhibited antiviral and antioxidant activity (Scheme 6).

**Scheme 6**

A solvent free methodology for the synthesis of new series of  $\alpha$ -aminophosphonates containing thiazol moiety has been reported by Shastri<sup>30</sup> by warming *N*-(3,4,5, trisubstituted benzylidene - 4 (4-substituted phenyl) thiazol 2-imine with triethyl phosphate for 50-60 seconds yielded  $\alpha$ -aminophosphonates within 5-7 minutes (Scheme 7).

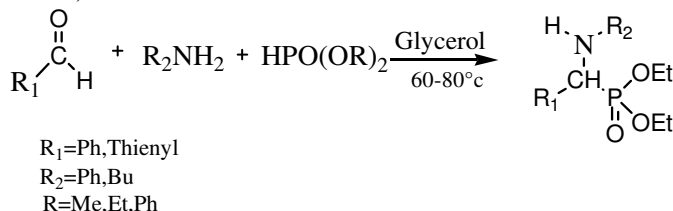
**Scheme 7**

Recently  $\text{ZrOCl}_2$  catalyzed one pot synthesis of  $\alpha$ -aminophosphonates has been reported by Mayur Bhanushail Ninti Nandkumar and coworkers<sup>31</sup> by condensing amine, aldehyde and diethyl phosphite in the presence of environmentally friendly catalyst  $\text{ZrOCl}_2 \cdot 8\text{H}_2\text{O}$  in microwave reactor at  $120^\circ\text{C}$  (Scheme 8).



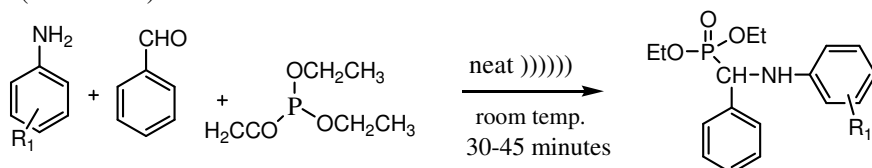
Scheme 8

A simple and efficient method for the synthesis of  $\alpha$ -aminophosphonates has been developed by Nicolae Onita, Ludovic Kurunezi *et al.*<sup>32</sup>. The one pot three component reaction of aldehyde, amine, dialkyl/diaryl phosphite or phosphonic acid at 100 watts under solvent and catalyst free condition. Under these conditions, microwave irradiation causes a strong acceleration of this process, reaction time was shortened going from 6-24 hours to 3-6 minutes to give  $\alpha$ -aminophosphonates. Synthesized  $\alpha$ -aminophosphonates were showed antioxidant and herbicidal activity. A one pot synthesis of  $\alpha$ -aminophosphonates has been reported by Kobra Aziz, Meghdad, Karimi and Akbari Heydari<sup>33</sup> by condensing aldehyde, amine and phosphite using glycerol as solvent at  $60\text{--}80^\circ\text{C}$  for 5-30 minutes in high yield (Scheme 9).



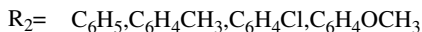
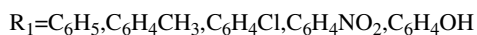
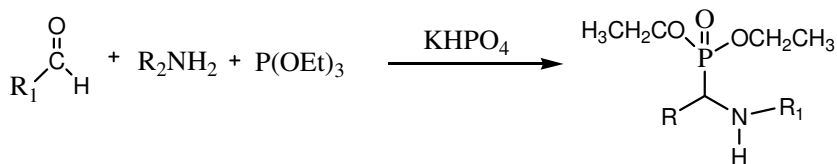
Scheme 9

An ultrasound promoted environment friendly one pot three component condensation of aldehyde, amine and triethyl phosphite under ultrasound irradiation has been reported by Meena Sharma, Baldev Singh *et al.*,<sup>34</sup> This technique is advantageous over conventional methods due to shorter reaction time, solvent free condition and excellent yields (Scheme 10).

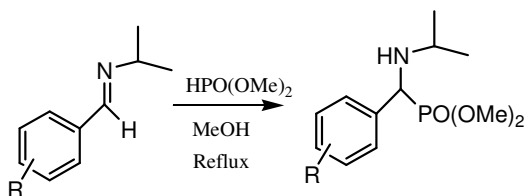


Scheme 10

Charansing Gill *et al.*,<sup>35</sup> have reported the use of 5%  $\text{KHPO}_4$  catalyst for the synthesis of  $\alpha$ -aminophosphonates via one pot reaction of aldehydes, amines and triethyl phosphite under solvent free condition at room temperature for 30-60 minutes in high yield (Scheme 11).

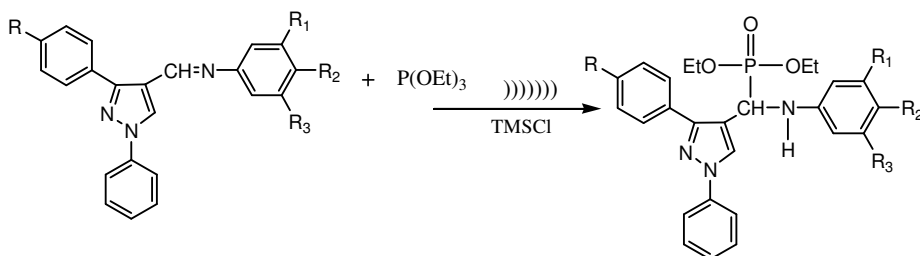
**Scheme 11**

A simple and efficient method for the synthesis of  $\alpha$ -aminophosphonates has been reported by Christian V. Stevens *et al.*,<sup>36</sup> by the condensation of imines with dialkyl phosphite in microreactor by using methanol (Scheme 12).

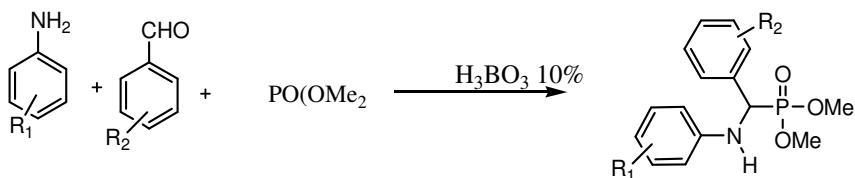
**Scheme 12**

A series of  $\alpha$ -aminophosphonates have been reported by Deepak Nagargoje *et al.*,<sup>37</sup> from fluorinated pyrazole imines and triethyl phosphite using TMSCl as a catalyst by both conventional and under ultrasound irradiation conditions (Scheme 13).

The non conventional method, ultrasonication is advantageous over conventional process *viz* short time span to complete reaction easy work procedure and excellent yields.

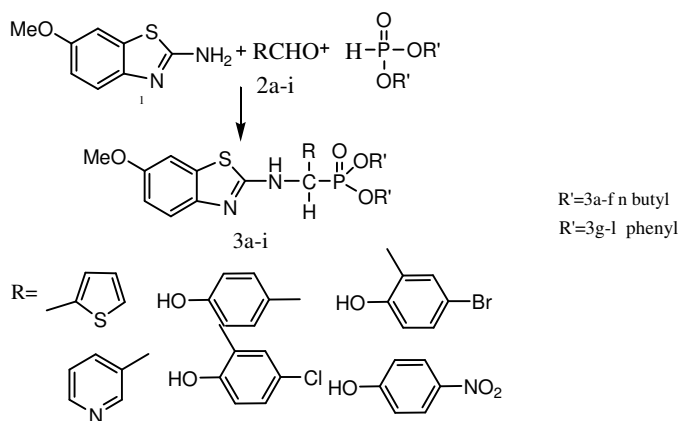
**Scheme 13**

One pot synthesis of  $\alpha$ -aminophosphonates catalyzed by boric acid at room temperature has been reported by Zahed Karimi Jaber and Mohammad Amri<sup>38</sup> by the condensation of trimethyl phosphite aldehydes and amines in the presence of boric acid (10 mol %) under solvent free conditions (Scheme 14).

**Scheme 14**

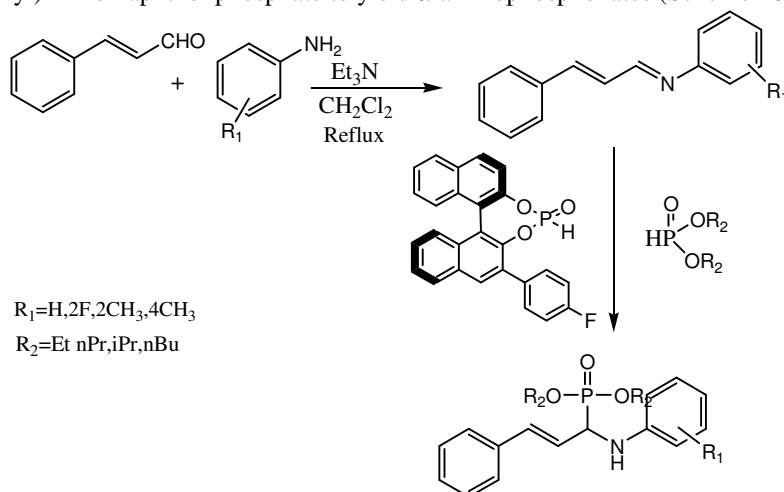
Pasupuleti Visweswara Rao *et al.*,<sup>39</sup> synthesized a series of dibutyl (2-hydroxy phenyl) 6-methoxy benzo[d] thiazol-2-yl-amino methyl phosphonates and diphenyl (4-hydroxy-phenyl). 6-methoxy benzo[d]thiazol-2-yl amino methyl phosphonates by the condensation of various aromatic / heterocyclic aldehydes with dibutyl and diphenyl phosphites by the kabachnik field reaction under microwave irradiation at 700 watt for 12-15 minutes in high yield (Scheme 15).

All the synthesized compounds were screened for antibacterial and antioxidant activity. These compounds showed promising activity depending upon the nature of bioactive group at  $\alpha$ -carbon.



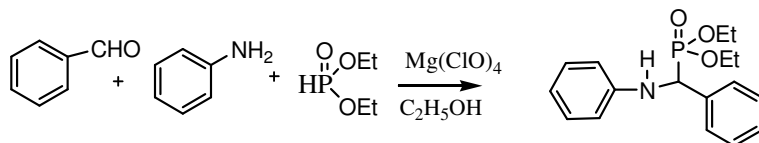
**Scheme 15**

Song yang *et al.*,<sup>40</sup> have described the asymmetric addition of dialkyl phosphites on aldimines derived from cinnamaldehyde catalysed by the chiral organo catalyst (R)-3,3',-(4-Fluorophenyl)-1,1'-binaphthol phosphate to yield  $\alpha$ -aminophosphonates (Scheme 16).

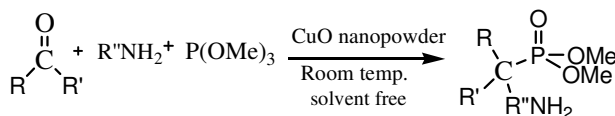


**Scheme 16**

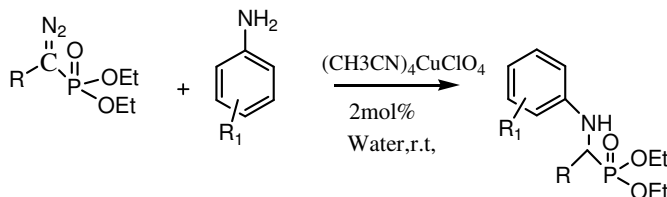
A convenient synthesis of  $\alpha$ -aminophosphonates have been developed by Jie Wu *et al.*,<sup>42</sup> via three component reactions catalysed by  $\text{Mg}(\text{ClO}_4)_2$  or molecular iodine which yielded the corresponding  $\alpha$ -aminophosphonates in high yield (Scheme 17).

**Scheme 17**

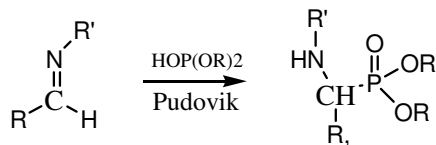
A highly efficient one pot synthesis of  $\alpha$ -aminophosphonates using CuO nano powder as catalysts under solvent free conditions is developed by Julie Banerji and coworkers<sup>42</sup>. The merit of this synthesis is excellent yield and recyclable catalyst (Scheme 18).

**Scheme 18**

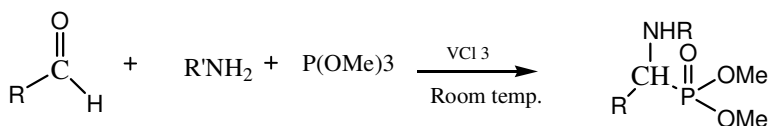
A green approach to the synthesis of  $\alpha$ -aminophosphonates in aqueous medium has been reported by chinnappan sivasankar and coworkers<sup>43</sup> method involves, synthesis of different kinds of  $\alpha$ -aminophosphonates via phosphonate substituted carbene insertion in to N-H bond of aniline catalyzed by, copper transition metal catalyst  $(\text{CH}_3\text{CN})_4\text{CuClO}_4$  in water. The advantages of this methodology are use of environmentally benign catalysts, clean products and high yields (Scheme 19).

**Scheme 19**

$\alpha$ -Aryl  $\alpha$ -aryl phosphonates and  $\alpha$ -aryl  $\alpha$ -aminophosphine oxides were synthesized by the microwave assisted Pudovik reaction by the condensation of dialkyl phosphite and diphenylphosphine oxide to imines which is formed from benzaldehyde and primary amines (Scheme 20).

**Scheme 20**

Rajitha and coworkers<sup>46</sup> developed an efficient protocol for the one pot synthesis of  $\alpha$ -aminophosphonates by the condensation of aldehyde, amine and trimethyl phosphite in acetonitrile using  $\text{VCl}_3$  as catalyst. The products were obtained in 5-15 minutes at room temperature (Scheme 21).

**Scheme 21**

## Conclusion

$\alpha$ -Aminophosphonate derivatives are well known and important bioesters of amino acids in medicinal field; hence various derivatives have been synthesized. The  $\alpha$ -aminophosphonates scaffold and its analogues are important pharmacophores which are found in biologically active compounds which stimulated the research activity in this field. The manuscript is a brief review about different methods, for the synthesis  $\alpha$ -aminophosphonates derivatives.

## Reference

1. Atherton F R, Hassal C H and Lambert R W, *J Med Chem.*, 1986, **29**, 29.
2. Ouimette D and Coffey M, *Phytology*, 1986, **79**(7), 761-767
3. Kumar B S Rsankar A U, Reddy C S, Nayak S K and Nagaraju C, *Arkivoc*, 2007, **13**, 155-166; DOI:10.3998/ark.5550190.0008.d19
4. Xu Y, Yan K, Song B, Baoan S, Gangfang X, Song Y, Wei X, Deyu Hu, Ping Lu, Guiping Ouyang, Linhong Jin and Zhuo Chen, *Molecules*, 2009, **11**(9), 666-676; DOI:10.3390/11090666
5. Boleminck M J, Diederer J H, Dorebos J P, Hetebrigi R J, Keepler B K and Reedijk J, *Eur J Inorg Chem.*, 1999, **10**, 1655-1657; DOI:10.1002/(SICI)1099-0682(199910)1999:10<1655::AID-EJIC1655>3.0.CO;2-5
6. Allen M C, Fuhrer W, Tuck B, Wade R and Wood J M, *J Med Chem*, 1989, **32**(7), 1652-1661; DOI:10.1021/jm00127a041
7. Kafarski P and Lejezak B, *Curr Med Chem Anticancer Agents*, 2001, **1**(3), 301-312; DOI:10.2174/1568011013354543
8. Chowk A A, Magdum C S, Ladda P L and Mohite S K, *Int J Chem Sci.*, 2008, **6**(3), 1600-1605.
9. Stauffer Co. U.S. Patent, 1979, **170**, 463-469.
10. Aziz N and Saidi M R, *Tetrahedron*, 2003, **59**(28), 5329-5332; DOI:10.1016/S0040-4020(03)00759-2
11. Cherkasov R A and Galkin V I, *Russian Chemical Reviews*, 1998, **67**(10), 857-882; DOI:10.1070/RC1998v067n10ABEH000421
12. Saidi M R and Azizi N, *Synlett.*, 2002, **8**, 1347-1349; DOI:10.1055/s-2002-32957
13. Ranu B C, Hajra A and Jana U, *Org Lett.*, 1999, **1**(8), 1141-1143; DOI:10.1021/ol990079g
14. Manjula A, Rao A and Neelakantan P, *Synthetic Communications*, 2003, **33**(17), 2963-2969; DOI:10.1081/SCC-120022468
15. Qian C and Huang T, *J Org Chem.*, 1998, **63**(12), 4125-4128; DOI:10.1021/jo971242t
16. Kumar S, Taneja S C, Hundal M S and Kapoor K K, *Tetrahedron Lett.*, 2008, **49**(14), 2208-2212
17. Chandrashekhar S, Prakash S J, Jagadeshwar V and Narsihmulu C, *Tetrahedron Lett.*, 2001, **42**(32), 5561-5563; DOI:10.1016/S0040-4039(01)01053-X
18. Akiyama T, Sanada M and Fuchibe K, *Synlett*, 2003, **10**, 1463-1464; DOI:10.1055/s-2003-40858
19. Manabe K and Kobayashi S, *Chimical Commun.*, 2000, **8**, 669-670; DOI:10.1039/B000319K
20. Ha H J and Nam G S, *Synthetic Commun.*, 1992, **22**(8), 1143-1148; DOI:10.1080/00397919208021098
21. Firouzabadi H, Iranpoor N and Sobhani S, *Synthesis*, 2004, **16**, 2692-2696; DOI:10.1055/s-2004-831251



22. Bhagat A and Chakraborti A K, *An J Org Chem.*, 2007, **72(4)**, 1263-1270; DOI:10.1021/jo062140i
23. Pudovik A N, "Doklady Akad, Nauk, SSSR", 1952, **83**, 865, *Chem Abst.* 1953, **47**, 4300
24. Zahra Rezai, Soghra Khabnadideh, Kamiar zomorodin, Keyvan Pakshir, Setareh Nadali, Nadali Mohtashami and Ehsan Faghih Mirzaei, *Int J Med Chem.*, 2011, 11; DOI:10.1155/2011/678101
25. Zhuang Ping Zhan and Pingli Jun L, *Synthetic Commun.*, 2005, **35**, 2501-2508; DOI:10.1080/00397910500212692
26. Nellisara D S, *J Chem.*, 2013, 8; DOI:10.1155/2013/240381
27. Chuanfei Jin, Young- Ju-Liang Hongwu He and Liwu Fu, *Phosphorus, Sulphur Silicon*, 2011, **186(10)**, 2096-2103; DOI:10.1080/10426507.2011.558363
28. Narayan Reddy M V, Siva Kumar B, Balkrishna A, Reddy C S, Nayak S K and Reddy C D, *Arkivoc*, 2007, (**XV**), 246-257.
29. Venkataraman K, Rasheed R, Chandrashekhar K, Adam S and Nagaraju C, *Der Pharmacia Letter*, 2012, **4(2)**, 456-463.
30. Shastri R A, *World J Pharma Pharm Sci.*, 2014, **3(7)**, 1814-1823.
31. Mayur J B, Nandurkar N S, Jagtap S R and Bhange B M, *Synthetic Commun.*, 2009, **39(5)**, 845-859; DOI:10.1080/00397910802431206
32. Nicolae onita, Joana Sisu, Mircea Penescu, Victor, Iorin Purcarea and Ludovic Kurunezi, *Farmacia*, 2010, **58(5)**, 531-544
33. Azizi K, Karimimi M and Heydri A, *Tetrahedron Lett.*, 2014, **55(52)**, 7236-7239; DOI:10.1016/j.tetlet.2014.11.057
34. Joshi R S, Mandhane P, Dabhade S K and Gill C H, *Green Chemi Lett Rev.*, 2010, **3(3)**, 191-194; DOI:10.1080/17518251003660147
35. Bashir D Amrinder S, Sahu A, Patidar P, Chakraborty A, Sharma M and Baldev Sing, *Tetrahedron Lett.*, 2012, **53(41)**, 5497-5502; DOI:10.1016/j.tetlet.2012.07.123
36. Ellen Van Meenen, Kristof Moonen, Davy Acke and Christian V Stevens, *Arkivoc*, 2006, (i), 31-45.
37. Nagargoje D R, Mandhave P, Bhagat S, Chavan N, Bolhadhe P and Gill C, *Der Pharma Chemica*, 2011, **3(5)**, 1-6
38. Jaber Z K and Amiri M, *Heterocycle Chem.*, 2010, **21(2)**, 96-98; DOI:10.1002/hc.20577
39. Alahari J, Visweswar Rao P, Valsani Koteswara Challamchalla Mohan, Chamarthi Nagar Raju and Cirandur Suresh Reddy, *Bull Korean Chem Soc.*, 2010, **3(7)**, 1863;1868; DOI:10.5012/bkcs.2010.31.7.1863
40. Weiming Xu, Sha Zhang, Sang Yang, Lin Hang Jin, Pinaki S, Bhadury De-Yu Hu and Yuping Zhang, *Molecules*, 2010, **15**, 5782-5796, DOI:10.3390/molecules15085782
41. Wu J, San W. Zia H G and Sun. X, *Org Biomol Chem.*, 2006, **4(a)** 1663-1666; DOI:10.1039/B602536F
42. Karmakar B, Paul S and Banerji J, *Arkivoc*, 2011, (**ii**), 161-171; DOI:10.3998/ark.5550190.0012.213
43. Ramkrishna K, Thomas J M and Sivasankar C, *J Org Chem.*, 2016, **81(20)**, 9826-9835; DOI:10.1021/acs.joc.6b01940
44. Erika Balint Adam Tajti, Anna Adam, Istavn Csontos, Konstantin Karaghiosoff, Matyas Czugler, Peter Abranyi and Gyorgy Keglevich, *Beilstein J Org Chem.*, 2017, **13**, 76-86, DOI:10.3762/bjoc.13.10
45. Reddy Y T, Reddy P N Kumar B S, Sreenivasulu N and Rajitha S B, *Heterocyclic Commun.*, 2005, **11**, 153.